

Lead indicators of the Indian business cycle

NIPFP Macroeconomics Symposium, 2010

Sonal Varma
India Economist
Nomura Financial Advisory & Services India Pvt. Ltd

+91 22 4037 4087

sonal.varma@nomura.com

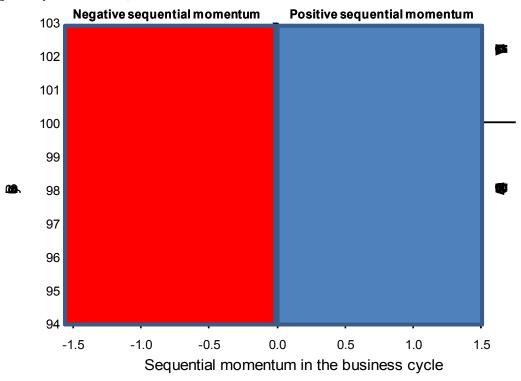
14 September 2010

Structure

- The objective
- Constructing a leading indicator
- Results: Nomura's CLI for India
- Historical performance of the CLI
- Issues and the way forward

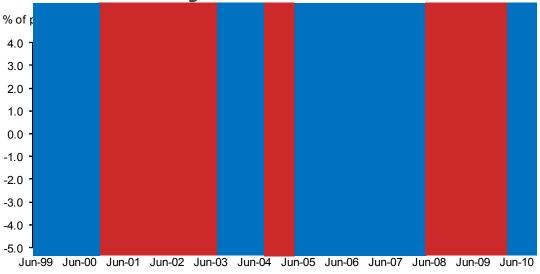
What are business cycles?

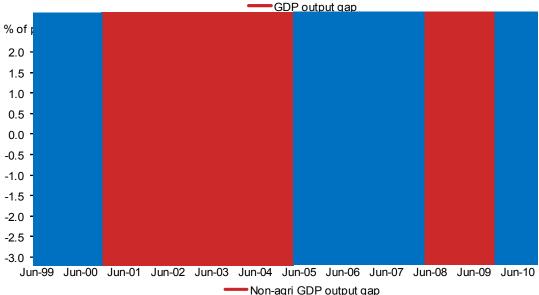
- OECD: Business cycles are defined as fluctuations in the level of economic activity around its underlying trend.
- A cycle consists of expansions occurring at the same time in many economic activities, followed by downturn, slowdown and recovery, followed by expansion, and so on.



Source: Nomura Global Economics.

Business cycles in India: GDP and non-agri GDP





- Trend estimated using the HP filter.
- In recent years, GDP and nonagriculture GDP business cycles have moved in tandem. However, there was a divergence during the 2002-2004 period because of the agriculture shock.
- Objective: Construct a composite leading indicator (CLI) for India that can help predict turning points in the business cycle.

Identify what are we predicting: select a reference series

Candidates for reference series	Comment
Industrial production	Monthly, but does not capture services
Manufacturing production	Monthly, but does not capture services
GDP growth	Very volatile because of agriculture
Non-agriculture GDP growth	Quarterly, but less volatile and captures services

- Identify the component series for the CLI
- Characteristics of the component series
 - Timeliness (monthly/quarterly) of the component series and the frequency with which the data are released. There is a trade-off between timely versus how comprehensive the indicator is.
 - Smoothness of the component series. This can be measured by the months/quarters of cyclical (MCD/QCD) dominance. This is defined as the shortest span of quarters that smoothes the series without eliminating the cycles.



■ Potential candidates for the component series ~ 100

Real sector	External	Price	Financial	Monetary	Others
Sales: CV, car, motor cycle		CPI IW: All, food,	Bank Rate, lending rate, deposit rates, repo rate, real repo rate	Currency in	Govt revenue
Cellular subscribers	Imports, non-oil imports	CPI: UNME, CPI RL		Nominal: M0, M1, M2, M3	Govt expenditure
Railway: Goods Carried, passengers carried	Exports to: US, Saudi Arabia, UAE, UK, US, Euro area, China	CPI AL, CPI AL Food		Real: M0 M1, M2,	Employment exchange: new registrations
Production: coal, power, natural gas, petroleum products, cement, steel, non-ferrous metals, textiles, diesel engine, auto ancillary, commercial vehicles, motor cycle, car, yarn	Saudi Arabia, UAE,	Crude oil, real crude oil price	1 yr G-Sec, 5yr Gsec,	Aggregate deposits, demand deposits, time deposits	Leading economic indicators: US, EU
IIP: Overall, mining, chemicals, basic metals, machinery & equipment, basic goods, capital goods, intermediate goods, consumer durables, consumer non-durables	Exports: gems & jewellery	WPI: All, fuel, manufacturing, non- metallic minerals, basic metals, machinery, non-electrical machinery, transport equipment		Non-food credit, real bank credit	
Port traffic	Exports: transport equipment		BSE Sensex, BSE 200,		
	Imports: electronic machinery		BSE turnover		
	Imports: machine tools		BSE: new listed companies		
	Visitor arrivals		BSE Sensex - PE ratio		
	Tourism revenue		FII investment		
			New capital raised		

- Estimate point-to-point growth rate cycles for each of the component series.
- Use the months/quarters of cyclical dominance to smooth the growth rate cycles.
- Selection criteria for leading indicator
 - Turning point analysis: Check performance of each component series during peak/trough of non-agriculture GDP. Estimate median/mean leads and the number of extra/missing cycles compared to non-agri GDP to select.
 - **Dynamic cross correlation** of each component series with non-agriculture GDP to assess lead of the each component series.
 - PROBIT analysis to check the robustness of the CLI in forecasting turning points.

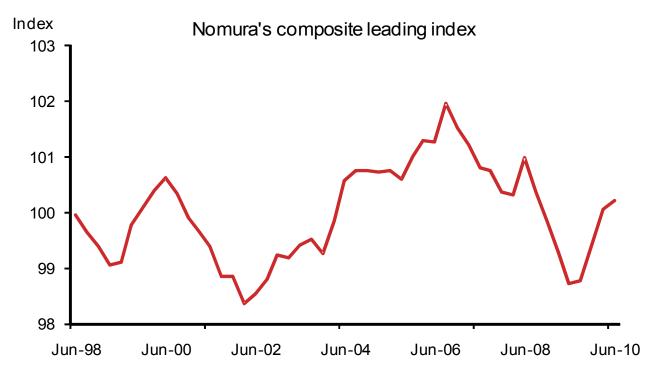


Result: Key components of the CLI

	Lead time (quarters)	Cross correlation coefficient with non-agriculture GDP
Real money supply (M2)	2	0.78
Industrial output	2	0.65
BSE Sensex	2	0.65
Non-oil imports	4	0.63
Real bank credit	2	0.52
Visitor arrivals	2	0.52
Repo rate	4	-0.69

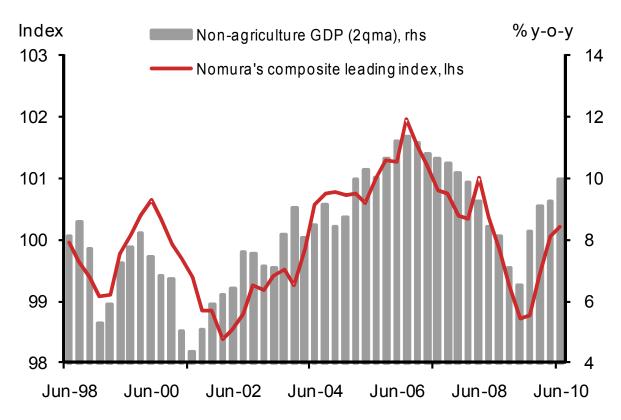


Nomura's composite leading index for India



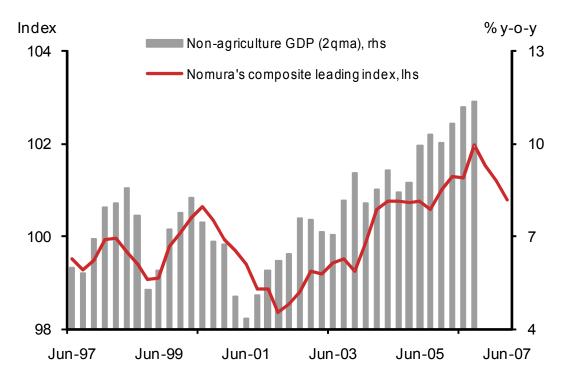
Source: Nomura Global Economics.

Nomura's CLI for India and non-agriculture GDP



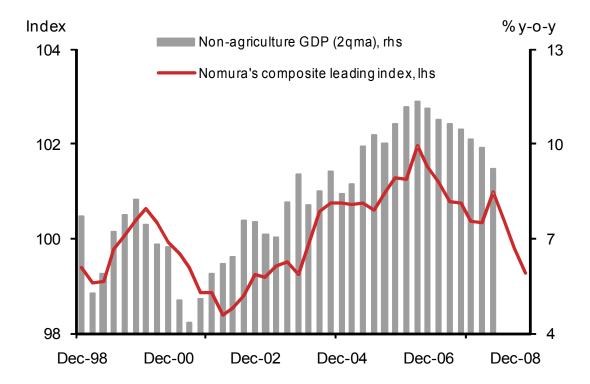
Performance of the CLI in 2006-07

In Q4 2006, Nomura's CLI suggested that the business cycle had peaked, but was still above long-run trend, i.e. it was moving from an expansion to a downturn.



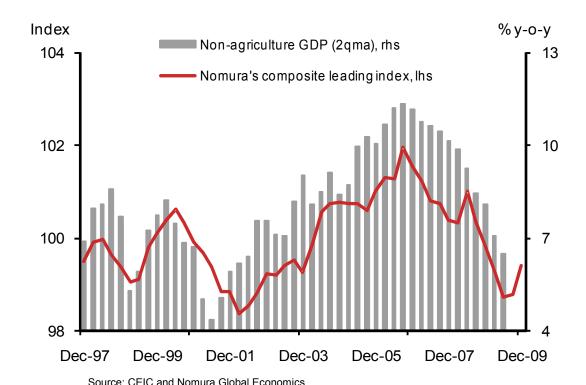
Performance of the CLI during the financial crisis

By mid-2008, it was clear that the economy had moved from a downturn to a slowdown phase with no bottom yet in sight.



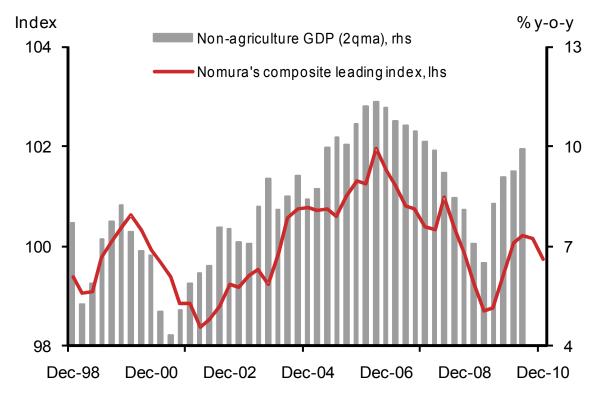
Green-shoots starting to sprout

Around May 2009 (when GDP growth of 5.8% was announced for Q1 2009), the CLI was, in fact, suggesting that the economy had bottomed out and was recovering.



What is the CLI suggesting now?

After the 8.8% real GDP growth in Q2 2010, Nomura's CLI is pointing to a slowdown in H2 2010. The business cycle has moved from an expansion to a downturn phase

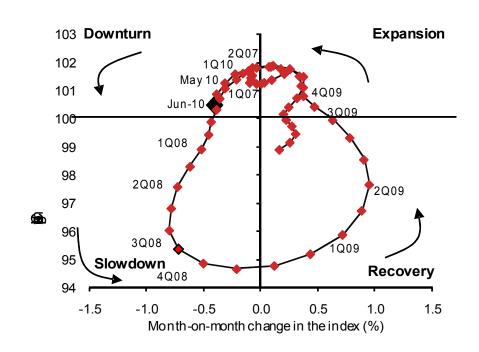


An alternative measure: the OECD's leading index

Details of the OECD index

- IIP as a reference series
- Components
 - Basic goods IIP
 - Intermediate goods IIP
 - Industrial confidence indicator (% balance)
 - Monetary aggregate M1
 - Share prices: BSE Dollex (2000=100)
 - Average INR/US, inverted
 - Deposit interest rate (lower bound)(% per annum) Inverted
 - Total imports (INR)

Business cycle as per the OECD leading index for India



Issues and future course of action

Issues

- While the CLI correctly predicts the turning points, it is difficult to use its current value to estimate the exact point forecast for non-agriculture GDP growth due to the large smoothing involved. Therefore, while the CLI can correctly predict turning points, it can be harder to predict the magnitude of an upturn or downturn
- It will be beneficial to have a longer lead using the CLI. However, that may mean sacrificing some amount of accuracy.
- Need to constantly test CLI to make sure components are the right ones
- Future course of action
 - Update to check the most relevant components for the CLI
 - Use GDP as a reference series, instead of non-agriculture GDP
 - Construct separate lead indicators for the industry and the services sectors
 - Shift from quarterly to monthly lead indicators
 - Use non-market variables only in the CLI



DISCLAIMERS

This publication contains material that has been prepared by the Nomura entity identified on the banner at the top or the bottom of page 1 herein and, if applicable, with the contributions of one or more Nomura entities whose employees and their respective affiliations are specified on page 1 herein or elsewhere identified in the publication. Affiliates and subsidiaries of Nomura Holdings, Inc. (collectively, the 'Nomura Group'), include: Nomura Securities Co., Ltd. ('NSC') Tokyo, Japan; Nomura International plc, United Kingdom; Nomura Securities International, Inc. ('NSI'), New York, NY; Nomura International (Hong Kong) Ltd., Hong Kong; Nomura Financial Investment (Korea) Co., Ltd., Korea (Information on Nomura analysts registered with the Korea Financial Investment Association ("KOFIA") can be found on the KOFIA Intranet at http://dis.kofia.or.kr); Nomura Singapore Ltd., Singapore (Registration number 197201440E, regulated by the Monetary Authority of Singapore); Nomura Securities Singapore Pte Ltd., Singapore (Registration number 198702521E, regulated by the Monetary Authority of Singapore); Nomura Australia Ltd., Australia (ABN 48 003 032 513), regulated by the Australian Securities and Investment Commission and holder of an Australian financial services licence number 246412; P.T. Nomura Indonesia, Indonesia; Nomura Securities Malaysia Sdn. Bhd., Malaysia; Nomura International (Hong Kong) Ltd., Taipei Branch, Taiwan; Nomura Financial Advisory and Securities (India) Private Limited, Mumbai, India (Registered Address: Ceejay House, Level 11, Plot F, Shivsagar Estate, Dr. Annie Besant Road, Worli, Mumbai- 400 018, India; SEBI Registration No: BSE INB011299030, NSE INB031299034, INF231299034, INF231299034).

This material is: (i) for your private information, and we are not soliciting any action based upon it; (ii) not to be construed as an offer to sell or a solicitation of an offer to buy any security in any jurisdiction where such offer or solicitation would be illegal; and (iii) based upon information that we consider reliable. NOMURA GROUP DOES NOT WARRANT OR REPRESENT THAT THE PUBLICATION IS ACCURATE, COMPLETE, RELIABLE, FIT FOR ANY PARTICULAR PURPOSE OR MERCHANTABLE AND DOES NOT ACCEPT LIABILITY FOR ANY ACT (OR DECISION NOT TO ACT) RESULTING FROM USE OF THIS PUBLICATION AND RELATED DATA. TO THE MAXIMUM EXTENT PERMISSIBLE ALL WARRANTIES AND OTHER ASSURANCES BY NOMURA GROUP ARE HEREBY EXCLUDED AND NOMURA GROUP SHALL HAVE NO LIABILITY FOR THE USE, MISUSE, OR DISTRIBUTION OF THIS INFORMATION.

Opinions expressed are current opinions as of the original publication date appearing on this material only and the information, including the opinions contained herein, are subject to change without notice. Nomura is under no duty to update this publication. If and as applicable, NSI's investment banking relationships, investment banking and non-investment banking compensation and securities ownership (identified in this report as 'Disclosures Required in the United States'), if any, are specified in disclaimers and related disclosures in this report. In addition, other members of the Nomura Group may from time to time perform investment banking or other services (including acting as advisor, manager or lender) for, or solicit investment banking or other business from, companies mentioned herein. Further, the Nomura Group, and/or its officers, directors and employees, including persons, without limitation, involved in the preparation or issuance of this material may, to the extent permitted by applicable law and/or regulation, have long or short positions in, and buy or sell, the securities (including ownership by NSI, referenced above), or derivatives (including options) thereof, of companies mentioned herein, or related securities or derivatives. In addition, the Nomura Group, excluding NSI, may act as a market maker and principal, willing to buy and sell certain of the securities of companies mentioned herein. Further, the Nomura Group may buy and sell certain of the securities of companies mentioned herein, as agent for its clients.

Investors should consider this report as only a single factor in making their investment decision and, as such, the report should not be viewed as identifying or suggesting all risks, direct or indirect, that may be associated with any investment decision. Please see the further disclaimers in the disclosure information on companies covered by Nomura analysts available at www.nomura.com/research under the 'Disclosure' tab. Nomura Group produces a number of different types of research product including, among others, fundamental analysis, quantitative analysis and short term trading ideas; recommendations contained in one type of research product may differ from recommendations contained in other types of research product, whether as a result of differing time horizons, methodologies or otherwise; it is possible that individual employees of Nomura may have different perspectives to this publication.

NSC and other non-US members of the Nomura Group (i.e. excluding NSI), their officers, directors and employees may, to the extent it relates to non-US issuers and is permitted by applicable law, have acted upon or used this material prior to, or immediately following, its publication. Foreign-currency-denominated securities are subject to fluctuations in exchange rates that could have an adverse effect on the value or price of, or income derived from, the investment. In addition, investors in securities such as ADRs, the values of which are influenced by foreign currencies, effectively assume currency risk. The securities described herein may not have been registered under the US Securities Act of 1933, and, in such case, may not be offered or sold in the United States or to US persons unless they have been registered under such Act, or except in compliance with an exemption from the registration requirements of such Act. Unless governing law permits otherwise, you must contact a Nomura entity in your home jurisdiction if you want to use our services in effecting a transaction in the securities mentioned in this material.

This publication has been approved for distribution in the United Kingdom and European Union as investment research by Nomura International plc ('NIPIc'), which is authorized and regulated by the UK Financial Services Authority ('FSA') and is a member of the London Stock Exchange. It does not constitute a personal recommendation, as defined by the FSA, or take into account the particular investment objectives, financial situations, or needs of individual investors. It is intended only for investors who are 'eligible counterparties' or 'professional clients' as defined by the FSA, and may not, therefore, be redistributed to retail clients as defined by the FSA. This publication may be distributed in Germany via Nomura Bank (Deutschland) GmbH, which is authorized and regulated in Germany by the Federal Financial Supervisory Authority ('BaFin'). This publication has been approved by Nomura International (Hong Kong) Ltd. ('NIHK'), which is regulated by the Hong Kong Securities and Futures Commission, for distribution in Hong Kong by NiHK. This publication has been approved for distribution in Australia by Nomura Australia Ltd, which is authorized and regulated in Australia by the Australian Securities and Investment Commission ('ASIC'). This publication has also been approved for distribution in Malaysia by Nomura Securities Malaysia Sdn Bhd. In Singapore, this publication has been distributed by Nomura Singapore Limited ('NSL') and/or Nomura Securities Singapore Pte Ltd ("NSS"). NSL and NSS accepts legal responsibility for the content of this publication, where it concerns securities, futures and foreign exchange, issued by their foreign affiliates in respect of recipients who are not accredited, expert or institutional investors as defined by the Securities and Futures Act (Chapter 289). Recipients of this publication should contact NSL or NSS (as the case may be) in respect of matters arising from, or in connection with, this publication. NSI accepts responsibility for the contents of this material when distribu

DISCLAIMERS

This publication has not been approved for distribution in the Kingdom of Saudi Arabia or to clients other than 'professional clients' in the United Arab Emirates by Nomura Saudi Arabia, Nomura International plc or any other member of the Nomura Group, as the case may be. Neither this publication nor any copy thereof may be taken or transmitted or distributed, directly or indirectly, by any person other than those authorised to do so into the Kingdom of Saudi Arabia or in the United Arab Emirates or to any person located in the Kingdom of Saudi Arabia or to clients other than 'professional clients' in the United Arab Emirates. By accepting to receive this publication, you represent that you are not located in the Kingdom of Saudi Arabia or that you are a 'professional client' in the United Arab Emirates and agree to comply with these restrictions. Any failure to comply with these restrictions may constitute a violation of the laws of the Kingdom of Saudi Arabia or the United Arab Emirates.

No part of this material may be (i) copied, photocopied, or duplicated in any form, by any means; or (ii) redistributed without the prior written consent of the Nomura Group member identified in the banner on page 1 of this report. Further information on any of the securities mentioned herein may be obtained upon request. If this publication has been distributed by electronic transmission, such as e-mail, then such transmission cannot be guaranteed to be secure or error-free as information could be intercepted, corrupted, lost, destroyed, arrive late or incomplete, or contain viruses. The sender therefore does not accept liability for any errors or omissions in the contents of this publication, which may arise as a result of electronic transmission. If verification is required, please request a hard-copy version.

Additional information available upon request

NIPIc and other Nomura Group entities manage conflicts identified through the following: their Chinese Wall, confidentiality and independence policies, maintenance of a Restricted List and a Watch List, personal account dealing rules, policies and procedures for managing conflicts of interest arising from the allocation and pricing of securities and impartial investment research and disclosure to clients via client documentation.

Disclosure information is available at the Nomura Disclosure web page:

http://www.nomura.com/research/pages/disclosures/disclosures.aspx

Nomura Financial Advisory and Securities (India) Private Limited Tel: +91 22 4037 4037

Ceejay House, Level 11, Plot F, Shivsagar Estate, Dr. Annie Besant Road, Worli, Mumbai - 400 018, India , Fax: +91 22 4037 4111

Caring for the environment: to receive only the electronic versions of our research, please contact your sales representative.